

Installation manual

No. 7365

03/16

INDUS & VILLA SECTIONALS

OMÉGA STIFFENER KIT



(Document reserved for installers)





IMPORTANT

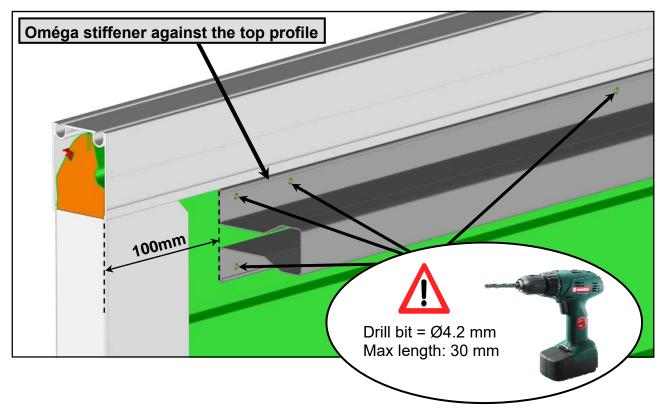
The stiffeners are installed flat on to the panels.

Please note: It is important that the panel is not curved and that it is not exposed to the sun.

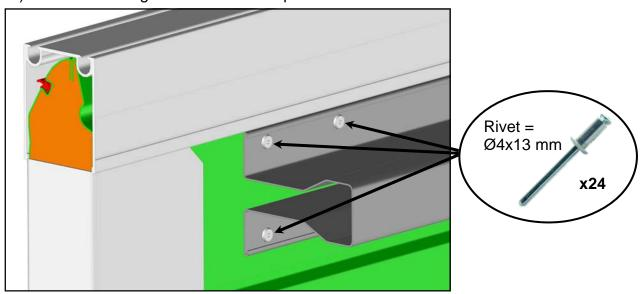


Installation on the top panel

A) Position the Oméga stiffener and drill a hole in the panel using the drill holes in the stiffener.



B) Attach the Oméga stiffener with the peel rivets.

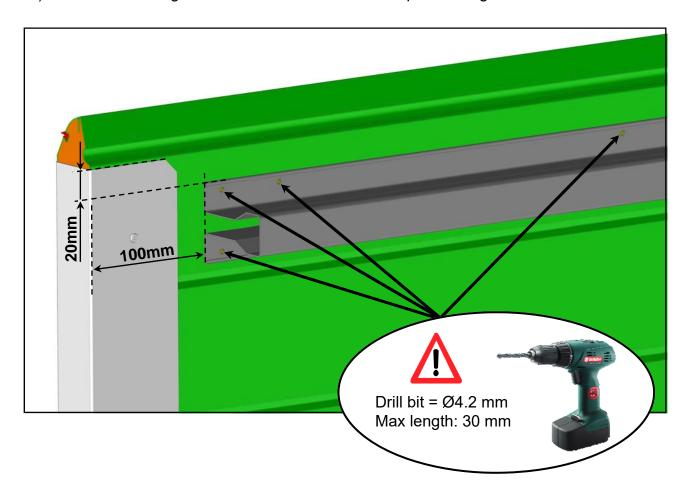


03/16 p.2

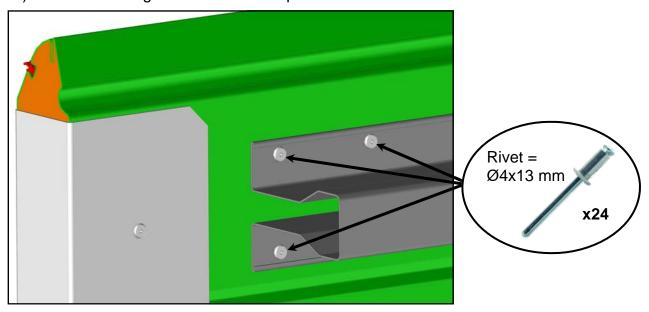


Installation on the intermediate panel

A) Position the Oméga stiffener and drill a hole in the panel using the drill holes in the stiffener.



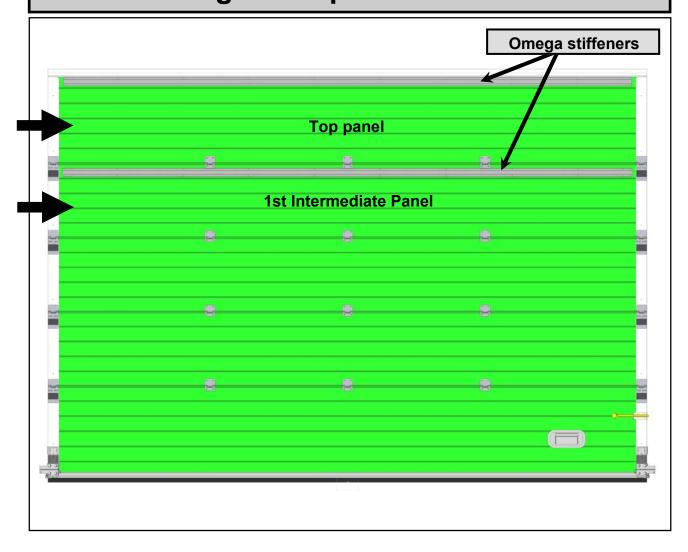
B) Attach the Oméga stiffener with the peel rivets.



03/16 p.3



Positioning of the panels on the shutter



03/16 p.4